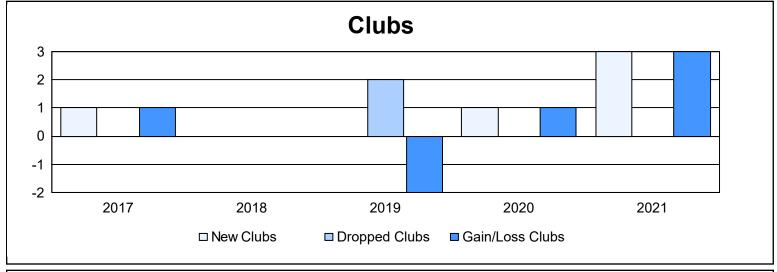
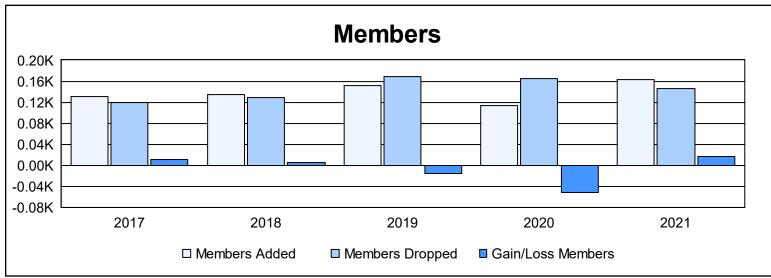
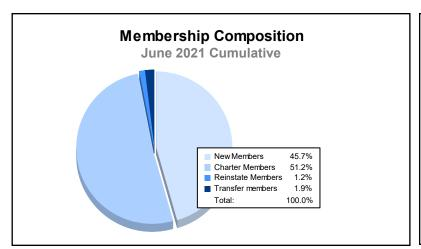
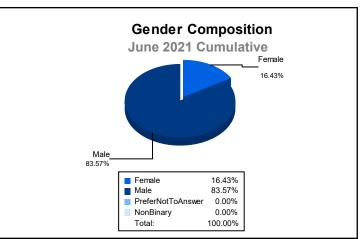
District 111NH As of June 2021 Cumulative

Year	New Clubs	Dropped Clubs	Gain/ Loss Clubs	New Members	Charter Members	Reinstate Members	Transfer Members	Total Member Added	Total Members Dropped	Gain/ Loss Members
2016-2017	1	0	1	94	24	2	10	130	120	10
2017-2018	0	0	0	124	0	0	10	134	129	5
2018-2019	0	2	-2	118	0	0	34	152	168	-16
2019-2020	1	0	1	83	23	4	4	114	165	-51
2020-2021	3	0	3	74	83	2	3	162	146	16
Average	1	0	1	99	26	2	12	138	146	-7









MBR0065 Page 2 of 2 8/17/2021 9:40:41AM